SPECIAL ASSIGNMENT – 06 SESSION – 2021-22

SUBJECT- ENGLISH

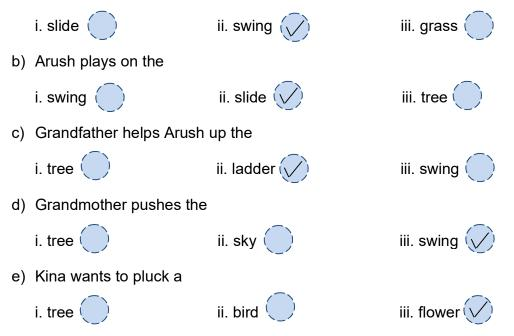
DATE: 07.06.2021

Note- i) Question no. 1 to 5 (Do in the English Course-book, Page no. 39 to 42). ii) Question no. 6 to 8 (Do in the English note-book).

Lesson- 3

MAKING NEW FRIENDS

- 1. Read the lesson again and choose the right word.
 - a) Kina plays on the



- 2. Read the passage again. Think and fill in the blanks.
 - a) We must not <u>pluck</u> flowers because they are our friends. They <u>help</u> the bees to make honey. (pluck / help)
 - b) We must not <u>scare</u> birds because they are our friends. They <u>eat</u> the worms that harm our plants. (eat / scare)
- 3. Find the odd one out. Circle the picture.

CLASS-I



4. Look at the pictures carefully. Now choose the correct action word from the box and write it in the blank near the picture.

reads kicks skips	climbs walks runs
aruns	ewalks
b. <u>kicks</u>	f. skips
c	g. <u>reads</u>

5. Fill in the correct action words. Choose the words from the jar.

- a) The dog *jumps* to catch the ball.
- b) The chef <u>cooks</u> tasty food.
- c) The girl <u>walks</u> to the park.
- d) The boy <u>swims</u> in the pool.
- e) Mother *keeps* the bag on the table.

6. Words to learn.



- 1. playground 11.scare
- 2. slide 12. pretty
- 3. ladder 13. pluck
- 4. swing 14. honey
- 5. gentle 15. push
- 6. bushes
- 7. feeds
- 8. grains
- 9. worms
- 10.harm

7. Make sentences.

- 1. playground The children are playing in the playground.
- 2. harm <u>We should not harm animals.</u>
- 3. pretty <u>My mother is very pretty.</u>
- 4. pluck Do not pluck flowers.

8. Answer the following questions.

a) Where does Arush play?

Ans. Arush plays on the slide.

b) Where does Kina play?

Ans. Kina plays on the swing.

c) Who helps Arush up the ladder?

Ans. Grandfather helps Arush up the ladder.

d) What does Kina want?

Ans. Kina wants to pluck a flower.

Note: Homework- Do page no. 42, 'Let us speak.'

गुरु गोबिंद सिंह पब्लिक स्कूल

Assignment No – 6 (2021-22)

कक्षा : 1 विषय : हिंदी दिनांक : 07.06.21 पाठ -3 मात्रा बोध

क) ऋ [ृ] की मात्रा वाले शब्द लिखो | (कॉपी में लिखो)

मृग गृह वृक्ष अमृत नृप

ख) ए [े] की मात्रा वाले शब्द लिखो |

खेल लालटेन शेर पेड़ सपेरा

ग) ऐ [ै] की मात्रा वाले शब्द लिखो |

बैल मैना थैला मैदान सैर

करेला

भेड़

वृक्ष

घ) चित्र देख कर नाम लिखो |













मुग

ऐनक

ग + ण + े + श = गणेश

ख + े + ल = खेल

छ) मात्राएँ जोड़कर शब्द बनाइए - पाठ्यपुस्तक पेज no 26 में करें |

करेला







जलेबी

26 में करें |

च) चित्र पहचानिए और उनके नाम में छूटी मात्राएँ भरिए – (पाठ्यपुस्तक पेज no

ङ) मात्रा जोड़कर शब्द बनाइए - (पाठ्यपुस्तक पेज no 23 में करें)



मैना

ब + ै + ठ + क = बैठक

प + ै + द + ल = पैदल

ज) इन शब्दों को उचित खानों में लिखिए – - पाठ्यपुस्तक पेज no 26 में करें |

<u>ए</u> की मात्रा वाले शब्द	<u>ऐ की मात्रा वाले शब्द</u>
मलेरिया	पैसा
मेला	थैला
बेटा	नैनीताल
ठठेरा	मैदान

व्याकरण

प्र०) ग्रीष्म ऋतु (गरमी का मौसम) पर निबंध लिखें | (कॉपी में)

- १) गरमी का मौसम अप्रैल , मई और जून के महीनों तक रहता है |
- २) इस मौसम में गर्म हवाएँ और लू चलती है |
- ३) इस मौसम में लोग ठंडी चीजें खाना और पीना पसंद करते हैं |
- ४) लोग सूती कपड़े पहनते हैं |

५) गरमी के मौसम में आम , लीची और तरबूज आदि रसीले फल मिलते हैं | गृहकार्य :-

- १)चित्र बनाकर रंग भरो | वृक्ष , गृह , सेब , लालटेन , पैर , पैसा
- २) ग्रीष्म ऋतु (गरमी का मौसम) पर निबंध याद करें |

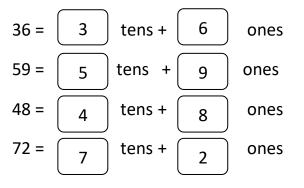
ASSIGNMENT - 6

CLASS-ONE SUBJECT-MATHS

DATE- 07. 06. 21

L- 11 NUMBERS IN EXPANDED FORM

1. Write the numbers in expanded form.



L- 15 ZERO

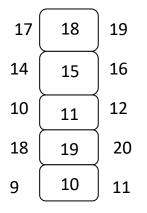
- 2. Fill in the blanks.
 - a) 0+0=0
 - b) 6-0=6
 - c) 4+0=4
 - d) 5x0=0
 - e) 8-8=0

L-16 BEFORE – BETWEEN - AFTER

2. What comes before and after?

<u>18</u>	19	<u>20</u>
9	10	<u>11</u>
<u>14</u>	15	<u>16</u>
<u>12</u>	13	<u>14</u>
<u>17</u>	18	<u>19</u>

3. Write the number that comes in between:

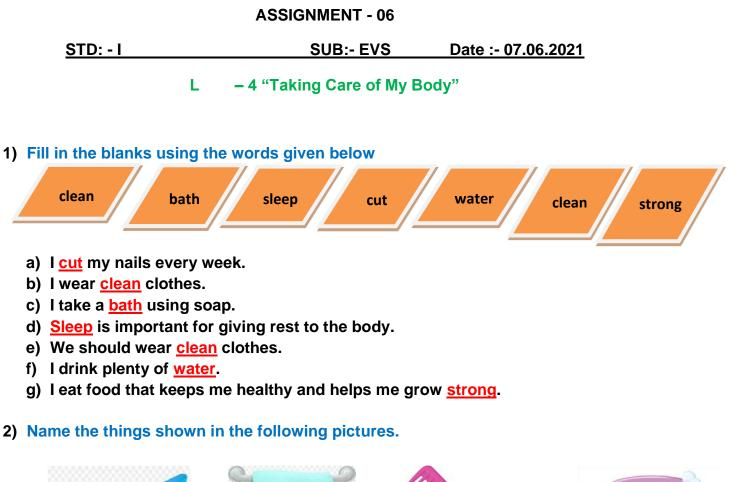


4. Write and learn the table of '3'.

3	х	1 =	03
3	х	2 =	06
3	х	3 =	09
3	х	4 =	12
3	х	5 =	15
3	х	6 =	18
3	х	7 =	21
3	х	8 =	24
3	х	9 =	27
3	х	10 =	30

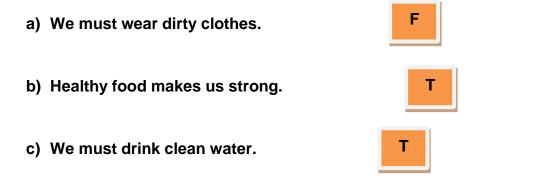
<u>Note</u>

- Do the given assignment in your Maths notebook.
- H.W:Do page number 35,36 & 37 in your Maths textbook.





3) Write 'T' for true or 'F' for false for the given statements.



- d) Exercise makes us sick.
 e) We need to take rest every day.
 4) Tick (v) what you do daily:a) Get my nails trimmed.
 b) Take a bath.
 c) Wear neat clothes.
- 5) Tick (v) the good habits and cross (x) the bad ones.







Т

1. Ravi cleans behind his ears while having a bath.

V



2. Adil often picks his nose with his finger.

3. Sonu washes his hands properly before and after meals.



Note: Do the given assignment in the EVS textbook.

- 6) Answer these following questions:
 - a) What do we use to trim our nails?

 \rightarrow We use nail cutter to trim our nails.

b) What should we do before and after every meal?

 \rightarrow We should wash our hands before and after every meal.

c) Why do we exercise?

 \rightarrow We do exercise to stay strong and fit.

d) List two activities that you do daily?

 \rightarrow These are the two activities that we do daily:-

i. We take bath everyday.

ii. We comb our hair everyday.

NOTE: Do Q/A in your EVS notebook.

SPECIAL ASSIGNMENT – 06

Session- 2021-22

CLASS-I

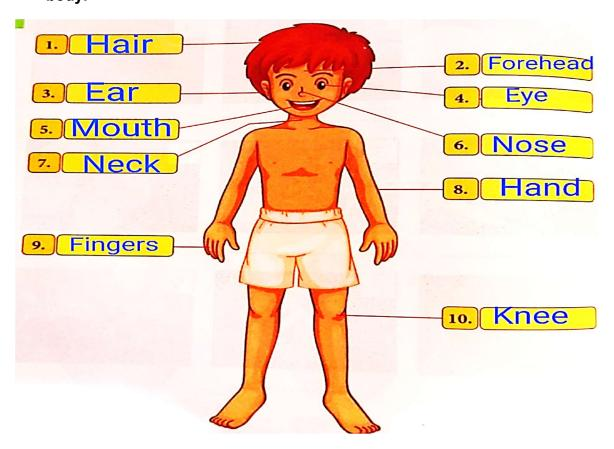
SUBJECT- G.K.

Note- Read and learn the following.

OUR AMAZING BODY

Page No. 10

A. Do you know, which body part you use to write, walk, or eat, etc. Show your knowledge by naming the parts of body.



B. Answer the following questions.

1. Which body part helps us to see?

Ans. Eyes.

2. Which body part is used for smelling?

Ans. <u>Nose</u>

3. How many fingers do we have in both hands?

Ans. <u>Ten</u>

4. Which body part we use to move our head?

Ans. <u>Neck</u>

5. Which body part helps us to listen music?

Ans. *Ears*

6. I need them to bend my legs.

Ans. <u>Knee</u>

WEEKLY ASSIGNMENT – 06 SESSION - 2021-22

CLASS- I

SUBJECT- MORAL SCIENCE . Date- 07.06.21

Lesson 3

Papa, Mummy, We love you



Note- Read the lesson twice .

Learn the difficult words.

1.	Doctors	10. Confidently
2.	Mummy	11. Medicine
3.	Stories	12. Necessary
4.	Children	13. Hospital
5.	Important	14. Wonderful
6.	Grandparents	15. Serious

- 7. Family
- 8. Accident
- 9. Discharged

WEEKLY ASSIGNMENT - 06

SUBJECT:- COMPUTER

<u>CH – 2 USES OF A COMPUTER</u>

DIFFERENT USES OF & COMPUTER.



- Computers are used everywhere nowadays. They are very useful. We use computers to do many things.
- 1. We can solve sums on a computer.
- 2. We use computer to type letters, poems and stories.
- 3. We use computer to listen to stories and rhymes.
- 4. We can play games on a computer.
- 5. We use computer to connect to the internet.
- 6. We use computer to watch cartoons and movies.
- 7. We use computer to paint beautiful drawings.
- 8. We can send and receive messages anywhere in the world with the help of internet.
- > Places where computers are used.
- At school Teachers use computers to teach in school. They also use the computer to prepare test papers, marksheets and report cards.
- 2. At home You can use a computer to make projects and play games.
- 3. In office Computers are used to maintain records, send messages, etc.
- 4. In banks Computers are used to maintain records of money and customers.



- 5. In hospitals- Doctors use computers to create and study medical reports of the patients.
- 6. In shops- Shopkeepers use computers to create bills and maintain records of the items in the

shop.

> Do it in your textbook.

1. Tick (\checkmark) the correct option.									
	a.	We listen to	St. Sugar	113	on the com	puter.			
		(i) rhymes	V	(ii)	drawing	0	(iii)	sums	0
	b. In a school, computer is used to								
(0)		(i) teach	V	(ii)	sleep	0	(iii)	eat	0
	с.	. We use a computer to							
		(i) draw	V	(ii)	bathe	0	(iii)	cook	0
	d.	d. Shopkeepers use computer to create							
		(i) bills	9	(ii)	paintings	0	(iii)	marksheets	0
2.	2. Write 'T' for true and 'F' for false statements.								
	a. We can solve sums on a computer.					T			
	b.	b. We can do only one thing on a computer.					F		
	c.	. We can play games on a computer.					T		
	d.	. We can only draw on a computer.					F		
	e.	We can searc	h new th	ings	on a compu	ter.			T

ASSIGNMENT-5 Session:-<u>2021-22</u> Date:07/06/2021 Class-1 Subject-Drawing

Fill colour in book (Art magic -1)

Page no.- 7,clown

Page no. -8, Lightning